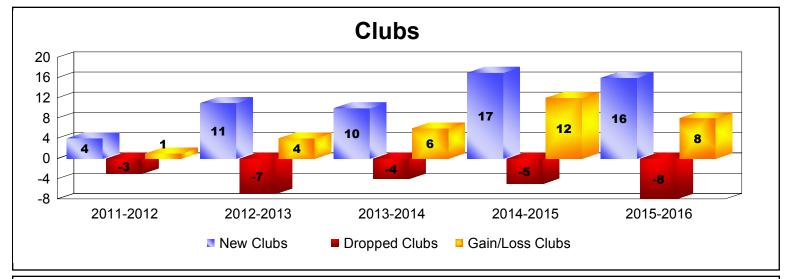
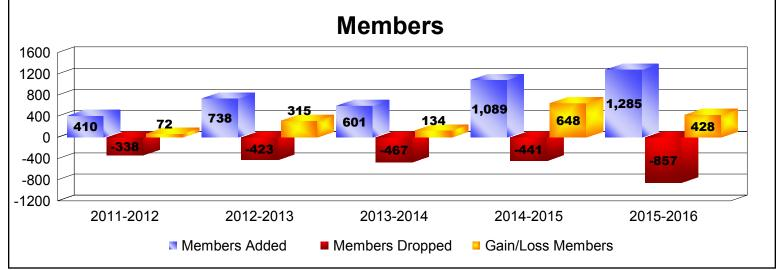
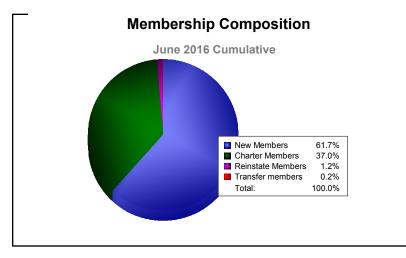
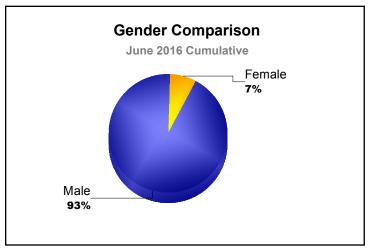
District 324A4 As of June 2016 Cumulative

Year	New Clubs	Dropped Clubs	Gain/ Loss Clubs	New Members	Charter Members	Reinstate Members	Transfer Members	Total Member Added	Total Members Dropped	Gain/ Loss Members
2011-2012	4	-3	1	198	125	66	21	410	-338	72
2012-2013	11	-7	4	482	232	21	3	738	-423	315
2013-2014	10	-4	6	328	250	22	1	601	-467	134
2014-2015	17	-5	12	643	401	38	7	1089	-441	648
2015-2016	16	-8	8	793	475	15	2	1285	-857	428
Average	12	-5	6	489	297	32	7	825	-505	319









MBR0065 Page 1 of 1 9/15/2016 10:44:10AM